Data Streams, Complex Events, and BI

Seth Grimes Alta Plana Corporation +1 301-270-0795 -- http://altaplana.com

International Data Warehouse & Business Intelligence Summit 2008 June 11-13, 2008

Alta Plana

# Agenda

BI at the speed of thought  $\rightarrow$  Analytics at the speed of data: the business case.

- Technologies and Solutions for real-time data and real-time analytics.
- Evaluating and implementing: Best Practices, strategy, and resources.

#### I worked for 3 years for NASA...

Programming simulations of satellites that would map the earth's gravity field.

Data involved simulated orbit altitude, inclination, duration, and the accuracy and measurement rate of instruments.



Instruments captured acceleration with 6 degrees of freedom – 3 spatial dimensions plus "attitude": roll, pitch & yaw.

I also worked on magnetic-field mapping where satellites would be ranged by ground-based lasers.

Copyright © 2008 Alta Plana Corporation Inte

### Then I worked for 5 years for the U.S. National Highway Traffic Safety Administration...

Vehicle crash tests (at that time) included up to 80-90 sensors on vehicles and dummies, 8000x/second data rate.

Data was correlated to video.

Analyses were off-line.



Alta Plana

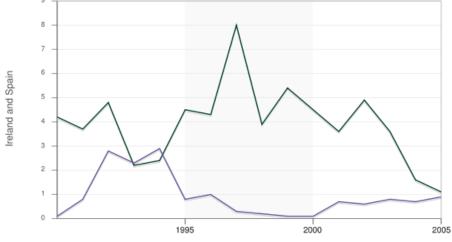
Copyright © 2008 Alta Plana Corporation

International BI-DW Summit

4

http://www.nhtsa.dot.gov/

- I then worked with economic data, especially time series...
  - Observations are at calendar frequencies: yearly, monthly, weekly, etc.
  - Econometric models link disparate data and enable forecasting.





Copyright © 2008 Alta Plana Corporation

Data streams come from many sources.

- Data volumes, types, frequencies vary.
- Processing approach depends on use:Data-stream correlation; analysis techniques.
- Communications networks and capital markets created the market for new classes of software.

Data stream processing (DSP).

Alta Plana

Complex event processing (CEP).

Builds on BI and Operations Research.

OR=mathematical modelling for automated decision making.

Capital markets involve trades, bids/offers, news, statistics (e.g., P/E ratio, float), competitive intelligence, and economic & market data.

Trading data includes symbol, volume, price, time.

Many derivatives:

Put & call options. Indexes & baskets. ForEx hedging. Monetizations.

Alta Plana



Copyright © 2008 Alta Plana Corporation

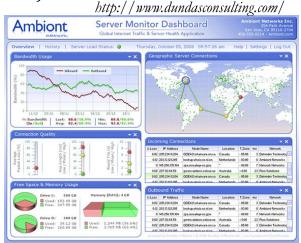
#### Data Streams, Complex Events, and BI Breakthrough Analysis

## Traditional BI is not enough.

- Historically focused rather than "operational" and predictive.
- Designed for reporting and interactive analysis rather than automated, embedded analytics.
- Issues with real-time (RT) data and real-time response.
- Tilt toward performance management, financials.
- On the plus side, BI has:
  - Dashboards.
  - KPIs.
  - Ability to handle time-based data.

Growing RT capabilities.

Copyright  $\ensuremath{\mathbb{C}}$  2008 Alta Plana Corporation



Data Streams, Complex Events, and BI Breakthrough Analysis

Traditional DBMSes and DW approaches –

- $Load \rightarrow Index \rightarrow Query$
- do not meet the speed need.
- Standard SQL and standard SQL engines don't support continuous queries.
- Common APIs (interfaces) ODBC/JDBC, Analysis Services – are set/record oriented and do not provide adequate real-time query capabilities.

#### Data Streams, Complex Events, and BI

# Breakthrough Analysis

# We need to cope with –

Bigger data.

Faster data.

New, complex information types.

Low-latency ("real-time") processing.

Analysis over data streams.

Complex, statistically rooted algorithms.

Automated decision making.

#### => Complex Event Processing. Alta Plana Copyright © 2008 Alta Plana Corporation

## Problem Statement

More data sources, more & faster data:

RFID (radio frequency identifier) chips, especially for inventory and logistics.

News and social media.

Retail transactions.

Communications networks.

Sensor networks, security devices.

Trading markets.

Alta Plana

Analytics driver: efficiency, speed, accuracy.

## Problem Statement

### More data types:

- Surveillance video and audio.
- Sensor state information (e.g., temperature, humidity).
- Geolocation data, e.g., from GPS devices.
- Complex transactional information.
- Bids and offers.
- Full ("unstructured") text.
- Coded and tagged ("structured") text.

Timestamps.

## Problem Statement

## Challenges:

Timely response.Capture of high-frequency data.Correlation of data from multiple sources.Long-running and time-aware queries.

Issues:

RDBMSes were designed for transaction processing. Load, structuring, and indexing time given traditional

datamarts and data warehouses.

Analytical styles: Traditional BI is historically focused.

Algorithms: Scalability of traditional serial algorithms. Alta Plana Copyright © 2008 Alta Plana Corporation International BI-DW Summit

- Operational/Real-Time BI? Data Stream Processing (DSP). Complex Event Processing (CEP).
- Adaptive Data Warehousing.
- Column stores.

. . .

Massively Parallel (database) Processing (MPP). In-memory analytics.



Data Streams, Complex Events, and BI

## Operational/Real-time Data/BI

Real Time BI: Fast response required.

E.g., model scoring.

Alta Plana

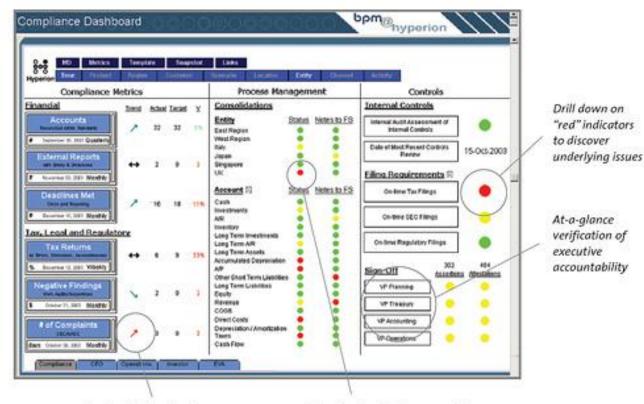
Supports automated decision making.

Operational BI on real-time data – *What's happening right now?* – involves a bit more.
Dashboards provide a great visualization tool.
BI differs from monitoring: it contextualizes information.
Be careful of "twinkling" data.
But cleansing, structuring, indexing add latency.
And we're still not handling events or complexity.

 $Copyright @ 2008 Alta Plana Corporation \qquad International BI-DW Summit \\$ 

Data Streams, Complex Events, and BI Operational/Real-time Data/BI

#### Most BI dashboards are not for RT data.

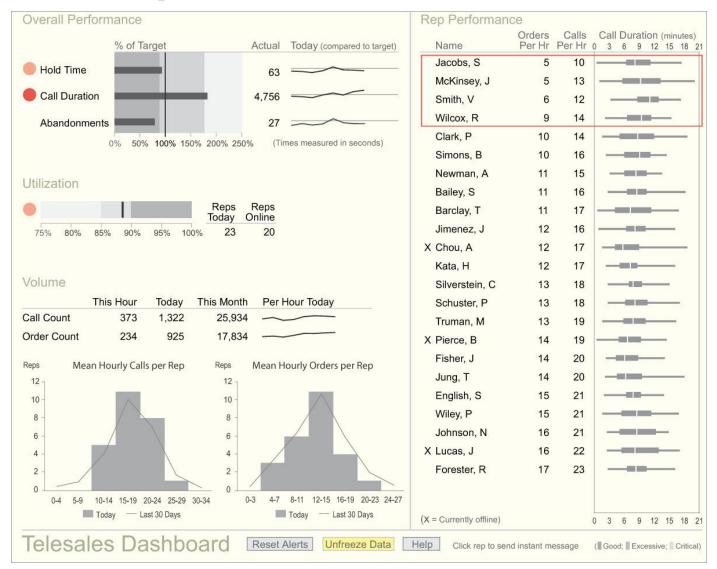


Use trend indicators to assess impact of process improvements Instantly pinpoint issues requiring immediate attention

Alta Plana

Copyright © 2008 Alta Plana Corporation

#### Data Streams, Complex Events, and BI



http://www.perceptualedge.com/blog/?p=154

Alta Plana

Copyright © 2008 Alta Plana Corporation

Alta Plana

Events

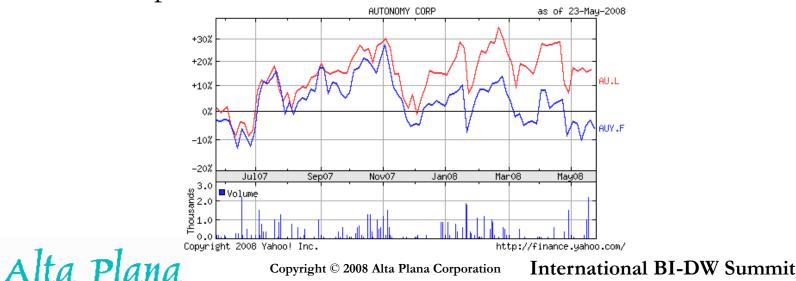
- The concepts of events became familiar in the '90s in association with object-oriented (OO) programming.
  - C++, Smalltalk, Java, and other languages.
  - Software "objects" are invoked in response to program events such as the user's pressing a button.
  - Objects and events are managed in an application server.
- This conception did not cover data events.
  - We did have DBMS based event handlers: stored procedures, triggers, alerts, etc.

### Events

19

#### Data events:

- A shop in Bangkok seeks to authorize a charge on a credit card that was used one hour ago in Nairobi.
  - Inventory of widget X fall below five days' average sales.
  - The spread between the AU.L price in London and the AUY.F price in Frankfort exceeds 3%.



Alta Plana

## Data Stream Concepts

Ordering: A stream is a sequence of observations over time.

- Correlation: Multiple streams may be related. Time and observation windows.
- Continuous/long-running queries.

Use of SQL, treating streams like tables. Use of SQL joining streams and historical data.

## Data Stream Concepts

"Traditional ETL processes are limited to reading data at rest: from databases, mainframes, and files extracted from other operational systems.

"Data in flight exists in other formats: messages on messageoriented middleware, web service calls, TCP network packets, and so forth...

"A stream is analogous to a table in a relational database; but ... contains an infinite sequence of rows that arrive whenever the producer decides to send them."

-- Julian Hyde, SQLstream architect (http://julianhyde.blogspot.com/2008/02/streaming-sql-meets-olap.html)



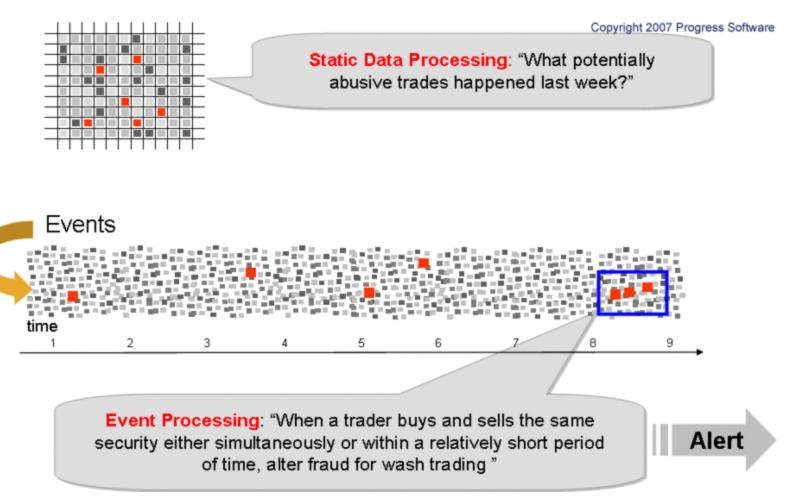
## Data Streams and CEP

Extend the concept to event streams.

- My definition: An "event" involves a data condition that is notable in some context.
- Those BI dashboards showed events (and more) but don't handle streams.
- Complex Event Processing.
  - Feeds on data and event streams and "clouds."
  - Transforms input streams whether data are atomic or complex into output streams.

Supports automated decisions via rules systems. Alta Plana Copyright © 2008 Alta Plana Corporation International BI-DW Summit

## BI versus CEP



http://www.eventstreamprocessing.com/

Alta Plana

Copyright © 2008 Alta Plana Corporation

## Data Stream Pioneers

AT&T Labs created Hancock: A Language for Extracting Signatures from Data Streams, in 1999-2000.

"Massive transaction streams present a number of opportunities for data mining techniques. Transactions might represent calls on a telephone network, commercial credit card purchases, stock market trades, or HTTP requests to a web server. While historically such data have been collected for billing or security purposes, they are now being used to discover how clients use the underlying services."

http://www.research.att.com/~kfisher/hancock/kdd.pdf



## Data Stream Pioneers

#### Stanford University:

2001: Continuous Queries over Data Streams.

STREAM: The Stanford Stream Data Manager, 2002-6.

CQL Continuous Query Language.

## Brown/Brandeis/MIT:

Alta Plana

Aurora Project: "The fact that a software system must process and react to continual inputs from many sources (e.g., sensors) rather than from human operators requires one to rethink the fundamental architecture of a DBMS for this application area."

(http://cs-www.cs.yale.edu/homes/dna/papers/vldb095.pdf) Borealis Distributed Stream Processing Engine follow on.

Copyright © 2008 Alta Plana Corporation International BI-DW Summit

Data Streams, Complex Events, and BI 26 Data Stream Commercialization

Coral8: Rajeev Motwani from STREAM.

StreamBase: Jennifer Widom from Stanford plus Stan Zdonik and Michael Stonebraker from Aurora/Borealis.

Stonebraker's entry validated the field. He:

Created the Ingres RDBMS.

Created the Postgres ORDBMS.



Commercialized Postgres as Illustra, sold to Informix.

Co-founded StreamBase.

Created Vertica, a leading column-store analytical DBMS. Alta Plana Copyright © 2008 Alta Plana Corporation International BI-DW Summit

#### Take Coral8 as an example.

Developer focused, providing application building blocks and an Eclipse IDE plug-in.

Continuous Computation Language (CCL) extends SQL with windows, time series operations, and pattern matching.

· #.100.00	on-on-manufacture and a second	45,8,1005	ŧ (					~ ~ **	×		P
lingle C+	- 10- 0 9 D - 0 to	Angelow (	when a	P 285	boold	201	- NAME	+ almiti+ 3			O Settre
de econorse	ar - Corall BusinessUsers							Q - 1	0 🖗	· grape •	() Tool •
CORAL8.	INC										00 E
Sign In You are spired in as	Busnetis Ukir.		glana glana		nde5ue	www	м	Tradingtilgnals Tradingtilgnals	NortsOut		
Search		-	Sector.	-	100	-	handwelling)	Searchers	distingue.	April 1	
barth.	1	64/1 69/1	100	10.00	27.08 15.5 16.35	17.04 04 10.7	1044 NO	04/17/2004 01:54 0 05/17/2004 01:54 0 05/17/2004 01:54 0	Set	1.1	1
Journal Contrast		( entri	-	44.10	10.15	16.32	2017	94/11/00x 11-11-0	half (	( nami	
	provides a dynamic, self-service to run personalend Conall	96/47 96/47 96/47 96/47 96/47 96/47	theri Flut 1839 Bijett	10.19 10.4 4.6 79 20.05 0.5	10 14.00 14.00 14.00 14.00	10.10 10.3 10.30 10.30 10.30 10.30	9894 1982 4003 5004 4000	Augustation (2010) Augustation (2010) Augustation (2010) Augustation (2010) Augustation (2010) Augustation (2010)	Nali Rus Dali	247 445, 247 445, 247	
a series of query ten treated your cetate, of you can create or de demand and custom To broke the query merics, phose dok o to manage your run Queries. To change the look of	nemplates, define and run new in <b>New Query</b> . rang queres, please dok an and hert of your dishboard, or to	VWAP					× 80/98		M.A	AN	
cick on Dankboards	e officers to save or user, please	-			Terri				-		_

Alta Plana

Accepts XML formatted data.

Adapters for common data feeds such as Reuters.

Portal interface for RT monitoring and visualization; Microsoft Excel integration.

http://www.coral8.com/products/portal.html

Copyright © 2008 Alta Plana Corporation

CCL examples: (http://www.coral8.com/system/files/assets/pdf/GettingStartedWithCoral8.pdf)

Create an output stream, TempAverage, from a 5-row sliding window extracted from an input stream, TempOut: INSERT INTO TempAverage SELECT Degrees, AVG(Degrees) FROM TempOut KEEP 5 ROWS;

2007/04/04 16:15:23.79 2007/04/04 16:15:24.79		21.000000000000	
2007/04/04 16:15:24.79			
	98759 24	22.000000000000	
2007/04/04 16:15:25.79	98759 24	22.50000000000	
2007/04/04 16:15:26.79	98759 20	22.000000000000	
2007/04/04 16:15:27.79	98759 25	23.000000000000	
2007/04/04 16:15:28.79	98759 29	24.400000000000	
2007/04/04 16:15:29.79	98759 28	25.200000000000	
2007/04/04 16:15:30.75	98759 29	26.200000000000	
2007/04/04 16:15:31.79	98759 27	27.600000000000	
2007/04/04 16:15:32.79	98759 26	27.800000000000	
2007/04/04 16:15:33.79	28769 28	27.600000000000	

Alta Plana

Copyright © 2008 Alta Plana Corporation

Join one stream with 10-second sliding time window extracted

#### from a second stream:

```
INSERT INTO TempWindOut
SELECT WindIn.Location, WindSpeed, AVG(Degrees)
FROM WindIn, TempIn KEEP 10 SECONDS
WHERE WindIn.Location = TempIn.Location
GROUP BY WindIn.Location;
```

Timestamp 🔺	Location	WindSpeed	AvgDegrees	
2007/04/04 20:00:26	Lake Tahoe	5.00000000000000	20.0000000000000	
2007/04/04 20:00:26	San Francisco	2.00000000000000	54.0000000000000	
2007/04/04 20:00:27	Lake Tahoe	1.0000000000000000	21.0000000000000	
2007/04/04 20:00:27	San Francisco	2.00000000000000	52.5000000000000	
2007/04/04 20:00:28	Lake Tahoe	5.00000000000000	22.0000000000000	
2007/04/04 20:00:28	San Francisco	5.00000000000000	51.666666666667	
2007/04/04 20:00:29	Lake Tahoe	0	22.500000000000	
2007/04/04 20:00:29	San Francisco	0	51.2500000000000	
2007/04/04 20:00:30	Lake Tahoe	3.000000000000000	22.0000000000000	
2007/04/04 20:00:30	San Francisco	7.00000000000000	51.0000000000000	
2007/04/04 20:00:31	Lake Tahoe	0	22.5000000000000	
2007/04/04 20:00:31	San Francisco	2.00000000000000	50.666666666667	



Copyright © 2008 Alta Plana Corporation

#### Use an event:

INSERT INTO WindPatternOut (Location, Speed1, Speed2)
SELECT W1.Location, W1.WindSpeed, W2.WindSpeed
FROM WindIn W1, WindIn W2

#### MATCHING [2 SECONDS: W1 && W2]

ON W1.Location = W2.Location

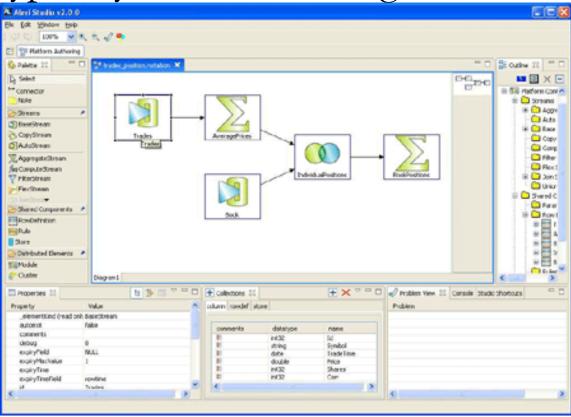
WHERE (W1.WindSpeed - W2.WindSpeed) >= 5;

Timestamp 🔺	Location	WindSpeed	AvgDegrees	18
2007/04/04 20:00:26	Lake Tahoe	5.00000000000000	20.0000000000000	
2007/04/04 20:00:26	San Francisco	2.00000000000000	54.0000000000000	
2007/04/04 20:00:27	Lake Tahoe	1.0000000000000000	21.0000000000000	
2007/04/04 20:00:27	San Francisco	2.00000000000000	52.5000000000000	
2007/04/04 20:00:28	Lake Tahoe	5.00000000000000	22.0000000000000	
2007/04/04 20:00:28	San Francisco	5.00000000000000	51.666666666666	
2007/04/04 20:00:29	Lake Tahoe	0	22.5000000000000	
2007/04/04 20:00:29	San Francisco	0	51.2500000000000	
2007/04/04 20:00:30	Lake Tahoe	3.00000000000000	22.0000000000000	
2007/04/04 20:00:30	San Francisco	7.00000000000000	51.0000000000000	
2007/04/04 20:00:31	Lake Tahoe	0	22.5000000000000	
2007/04/04 20:00:31	San Francisco	2.00000000000000	50.6666666666667	



Copyright © 2008 Alta Plana Corporation

#### Tools typically offer modelling interfaces.



http://www.aleri.com/products/aleri-streaming-platform/high-level-authoring-tools/



Copyright © 2008 Alta Plana Corporation

Data Streams, Complex Events, and BI 32 CEP & Event Driven Architectures

We've seen a CCL construct for defining events. How does CEP fit with Event Driven Architecture (EDA)? Some definitions:

- Service-Oriented Architecture (SOA): Business processes are defined, published, and invoked as services.
- SOAP is an example of a Web-services protocol, typically involving remote procedures calls (RPCs) over HTTP using XML.
- Enterprise Service Bus (ESB): A mechanism, typically a framework involving messaging infrastructure, for interconnecting services in an SOA

Alta Plana

Data Streams, Complex Events, and BI 33 CEP & Event Driven Architectures

- CEP builds events from streams and "clouds." CEP uses Event Processing Agents to take action according to rules.
  - Whenever three timeouts have happened send an alert to the network manager.
  - If more than ten shopping carts have been active for more than five minutes then activate the website reaction time monitor and display an amber alert on the dashboard.
  - Whenever IBM trades 2% above its 1 hour VWAP (Volume-Weighted Average Price) and then within 15 minutes trades 5 points below then buy 1000 shares IBM.

http://complexevents.com/?p=195

Alta Plana

Copyright  $\ensuremath{\mathbb{C}}$  2008 Alta Plana Corporation

Data Streams, Complex Events, and BI **CEP & Event Driven Architectures** 

CEP solutions integrate input from diverse, "cloud" sources and formats such as -

Data streams.

RDBMSes via queries and APIs.

Message queues.

RSS feeds.

XML.

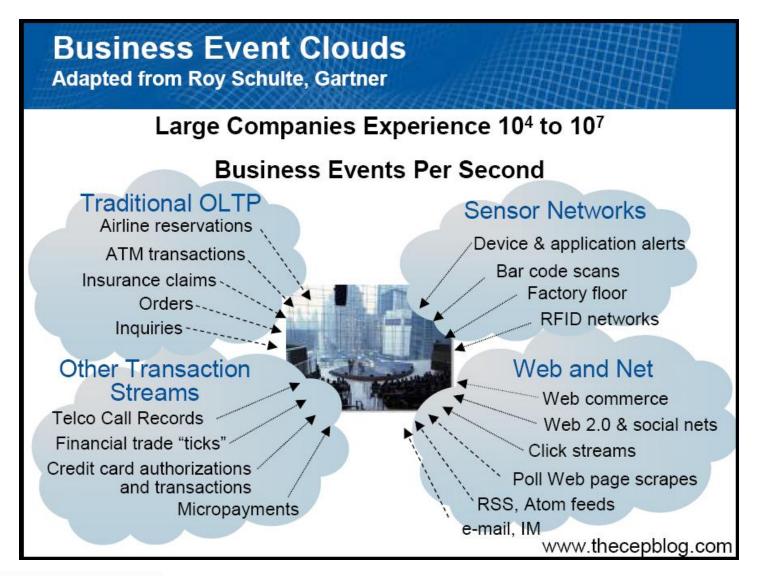
Alta Plana

Structured data files, e.g., comma-separated value (CSV).

Web clickstream and network logs.

E-mail and instant-messaging traffic.

Copyright © 2008 Alta Plana Corporation



## Alta Plana

Copyright © 2008 Alta Plana Corporation

- A focused, well-defined, high-value problem... Opportunity: Pricing anomalies derived from
- Opportunity: Pricing anomalies derived from unequal information.
- Solution: Arbitrage, algorithmic trading.
- Problem: Latency (delay) data & computations.
- Challenge: Correctness, speed. Rapid execution=competitive edge.
- Solution: CEP, automated trade execution.

#### Data Streams, Complex Events, and BI



Alta Plana

Copyright © 2008 Alta Plana Corporation

# Case Study: BAM

**International BI-DW Summit** 

#### Business Activity Monitoring.

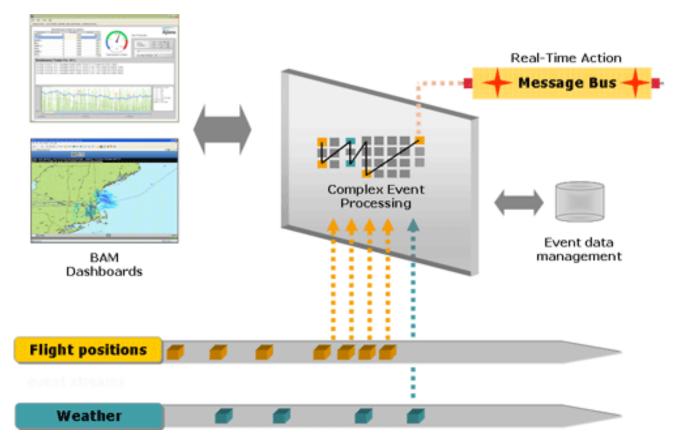
- Taps into operational systems, typically via SOA.
- Real-time analysis and presentation of real-time data.
- Computation of performance indicators.
- Dashboard presentation.
- CEP adds (Tim Bass, cepblog.com) -
  - Process monitoring.
  - Event tracking.
  - Situation detection
  - Predictive analysis.

Alta Plana

Copyright © 2008 Alta Plana Corporation

38

#### Data Streams, Complex Events, and BI 39 Business Activity Monitoring



http://www.eventstreamprocessing.com/

Alta Plana

Copyright © 2008 Alta Plana Corporation

# **CEP** Providers

#### Some CEP providers:

Aleri Coral8 IBM/Aptsoft Progress/Apama Skyler SQLstream StreamBase TIBCO Truviso



#### Data Streams, Complex Events, and BI 41 Open Source CEP: Esper

# Esper –

Supports joins to historical data in a variety of RDBMSes. GNU General Public License v2; commercial license available.

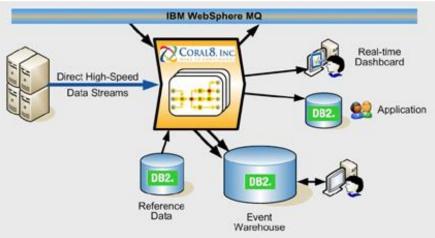
Available for Java as Esper and for .NET as NEsper. EsperHA (high availability) is embeddable. Does not support Java Message Service (JMS).

http://esper.codehaus.org/



#### Data Streams, Complex Events, and BI CEP and the Data Warehouse

- Anant Jhingran is CTO of IBM Information Management (http://www.coral8.com/products/DB2.html) —
  - "The close-knit relationship between Complex Event Processing engines and database management systems requires tight integration between the respective development languages and run-time servers."



Alta Plana

Copyright © 2008 Alta Plana Corporation

#### Data Streams, Complex Events, and BI 43 CEP and the Data Warehouse

#### Other partnerings -

- Coral8 Kx Systems kdb+ database for tick data.
- StreamBase with Vhayu, again for low-latency access to tick data.
- StreamBase with Vertica, the column-store DBMS.

Data Streams, Complex Events, and BI CEP Extending the DBMS: Truviso

- Truviso extends the PostgreSQL open source database management system.
  - "The new feature enhances PostgreSQL's performance for extremely long-running queries and transactions"
  - Single-server benchmark of 200,000 records/second.
  - PostgreSQL BSD license lets you use, modify, and distribute in any form you like, open or closed source.
  - Extensions slated for inclusion in PostgreSQL release in early 2009.
  - Truviso includes integration and UI-building frameworks.

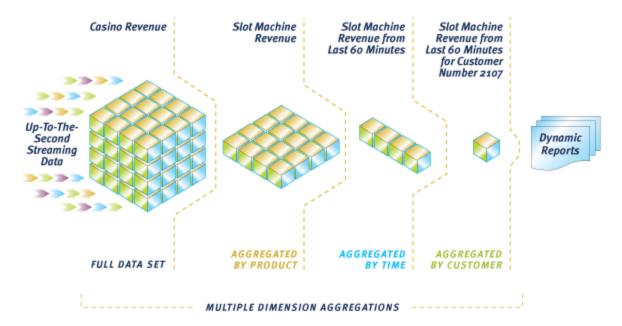
Alta Plana

http://truviso.com/news/080418.html

Copyright © 2008 Alta Plana Corporation International BI-DW Summit

#### Data Streams, Complex Events, and BI CEP and BI-Style Analysis: Vhayu

#### Vhayu offers another possibility, Live OLAP:



Aleri virtual cube technology as applied to casino revenues

Alta Plana

Copyright © 2008 Alta Plana Corporation

#### Is CEP enough? Is it too much?

- Lack of understanding of "streams" and "clouds" and the value of the data the contain.
- Problem of integrating historical-data query.
- Entrenched approaches & technologies, e.g., data warehouses, Oracle and SQL Server DBMSes.
- Entrenched BI tools and work practices.
- Insufficient perception of need. Users may be waiting for capabilities to surface in their existing tools.

Data Streams, Complex Events, and BI 47 Complex Event Processing

Parallelized (MPP) and column-store DBMSes, in-memory technology, and rules engines can present an alternative...

For focused, non-"cloud" problems. Otherwise, view them as complementary.

 Avoid custom coding (Java, C++) in today's fastmoving, diverse computing world.
 Alta Plana
 Copyright © 2008 Alta Plana Corporation
 International BI-DW Summit

#### 48 Data Streams, Complex Events, and BI Column Stores and MPP

#### Columnar databases:

- No indexing.
- Compression.
- Less data touched in queries.
- InfoBright, ParAccel, Sybase IQ, Vertica, others.

#### MPP:

"Shared-nothing," parallelized architecture. "Horizontal partitioning" with distributed processing. Also, usually, no indexes: table scans instead. DATAllegro, Greenplum, Netezza, Teradata, column-stores. Alta Plana

Investigate use cases – possible applications – at your organization.

Data streams and cloud sources you're not now using: devices, log file, databases, data feeds.

Events you can define and act on.

Points where you can automate decision making & execution.

# Explore implementing CEP *alongside* existing BI/DW solutions.

Anticipate new data sources and analytical needs. Evaluate SOA as an *enabling* architecture. Alta Plana Copyright © 2008 Alta Plana Corporation International BI-DW Summit The Complex Event Processing blog. http://thecepblog.com/ Prof. David Luckham's CEP portal. http://complexevents.com/ Opher Etzion. http://epthinking.blogspot.com/ Mark Palmer's CEPinterest. http://www.eventstreamprocessing.com/

Copyright © 2008 Alta Plana Corporation

#### Resources

## David Luckham, The Power of Events: An Introduction to Complex Event Processing in Distributed Enterprise Systems



AN INTRODUCTION TO COMPLEX EVENT PROCESSING IN DISTRIBUTED ENTERPRISE SYSTEMS

DAVID LUCKHAM



Copyright © 2008 Alta Plana Corporation

## Questions? Discussion?

## Thank you!



Copyright © 2008 Alta Plana Corporation